
Tutorial-7

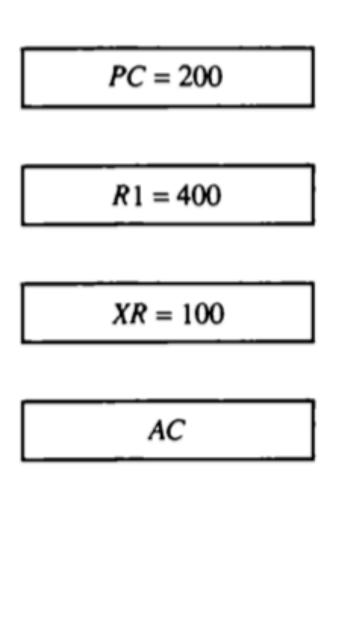


Numerical Example


To show the differences between the various modes, we will show the effect of the addressing modes on the instruction defined in Fig. 8-7. The two-word instruction at address 200 and 201 is a "load to AC" instruction with an address field equal to 500. The first word of the instruction specifies the operation code and mode, and the second word specifies the address part. PC has the value 200 for fetching this instruction. The content of processor register R1 is 400, and the content of an index register XR is 100. AC receives the operand after the instruction is executed. The figure lists a few pertinent addresses and shows the memory content at each of these addresses.

Addressing Mode	Effective Address	Content of AC
Direct address	500	800
Immediate operand	201	500
Indirect address	800	300
Relative address	702	325
Indexed address	600	900
Register	_	400
Register indirect	400	700
Autoincrement	400	700
Autodecrement	399	450

TABLE 8-4 Tabular List of Numerical Example









Mode	
	1
	1

register is

a) Indexed with offset b) Relative c) Direct d) Both Indexed with offset and direct



The addressing mode/s, which uses the PC instead of a general purpose



Q-A Load instruction is stored at location 200 with its address field value equal to 300. The address field 300 has value 500 and at location 500 operand (a+b) is stored. A processor register R1 contains value 250 which would also act as an Indexed register. Determine Effective Address and operand if possible in each of the following addressing modes.

- A- Direct addressing mode
- B-Indirect addressing mode
- C-Auto-increment addressing mode
- D- Auto- decrement addressing mode
- E- Register addressing mode
- F- Register indirect addressing mode
- G- Relative addressing mode
- H-Index addressing mode
- I- Immediate addressing mode





address is called.

(A)relative address mode. (B) index addressing mode. (C) register mode. (D)Implied mode



Content of the program counter is added to the address part of the instruction in order to obtain the effective

hexadecimal.

A- ADD immediate operand C6 to R **B-Exclusive OR R with R** C-Subtract immediate operand 9A from R



Q- An 8-bits register R, determine the values of status bits C,S,Z,V after each of the following instructions. The initial value of register R in each case is hexadecimal 72. The number below are in

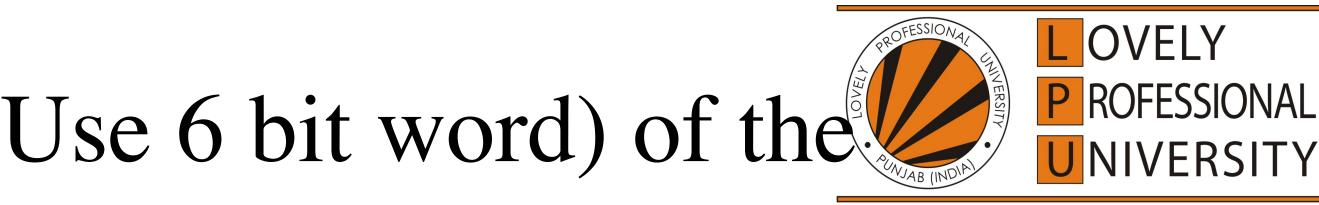






•The 2s compliment form (Use 6 bit word) of the number 1010 is

•(A) 111100. •**(B)** 110110. •(**C**) 110111. •(**D**) 1011.



Consider the two 8 bit numbers A = 01000001 B = 10000100A-Give the decimal equivalent of each number assuming that (i)Unsigned (ii)Signed B-Add the two binary numbers and interpret the sum assuming that

- (i)Unsigned
- (ii)Signed
- **D-Write all Branch instructions possible**

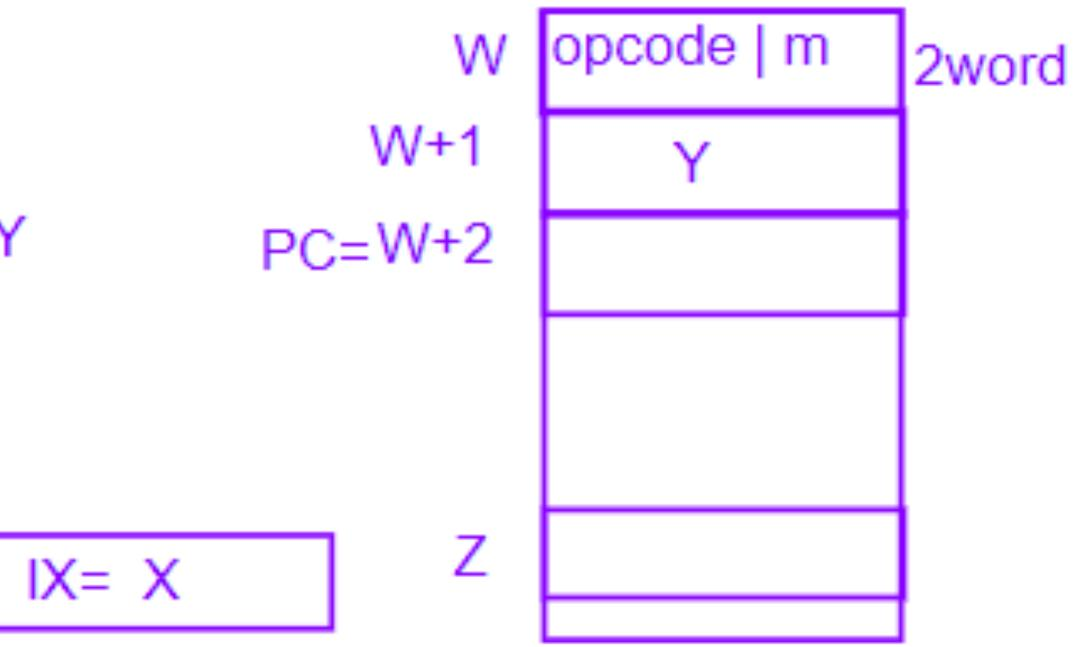


C- Determine the values of C,Z,S,V status bits after the addition.

A two-word instruction is stored in memory at an address designated by the symbol W. The address field of the instruction (stored at W + 1) is designated by the symbol Y. The operand used during the execution of the instruction is stored at an address symbolized by Z. An index register contains the value X. State how Z is calculated from the other addresses if the addressing mode of the instruction is

- a. direct
- b. indirect
- c. relative
- d. indexed

a. direct EA= Y
b. indirect EA= M[Y]
c. relative PC+addr= W+2+Y
d. indexed IX+addr= X+Y



B=10000100.

- a. Give the decimal equivalent of each number assuming that (1) they are unsigned, and (2) they are signed.
- b. Add the two binary numbers and interpret the sum assuming that the numbers are (1) unsigned, and (2) signed.
- c. Determine the values of the C, Z, S, and V status bits after the addition.

Consider the two 8-bit numbers A=01000001 and

A = 01000001B = 10000100 A + B = 11000101(c) C = 0 Z = 0 S = 1 V = 0

Unsigned Signed 65 + 65 132 - 124 197 – 59

What is the content of Stack Pointer (SP)?

(A)Address of the current instruction
(B) Address of the next instruction
(C) Address of the top element of the stack
(D) Size of the stack



Y SIONAL RSITY

